
### **PMEX UPDATE**





The scrip is trading above its 200DMA. The RSI resides at 54.

Walta.	GOLD	NEEDLE .	SELL			
1DS 859.9	GOLD	RISK	Entry	Stoploss	Take Profit	
	1,934.45	-0.04%	1938 - 1937	1,946.0	1928 - 1925	

The scrip is trading below its 50DMA. The RSI resides at 44.

DREDIT	PLATINUM (		SELL				
PLATINUM	PLATING	RISK	Entry	Stoploss	Take Profit		
000000	892.0	0.02%	896.59 - 894.4	902.95	884.85 - 883.3		

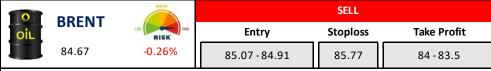
The scrip is trading below its 50DMA. The RSI resides at 37.

	COPPER	LEN RISK	SELL				
and the second			Entry	Stoploss	Take Profit		
	3.66	0.13%	3.67 - 3.665	3.70	3.62 - 3.6		

The scrip has currently reached Daily demand level, from where the Scrip could start to move up, but there seems to be still some room for the downward potential.

	DOW	MESTON		SELL	
	DOW	LEW (RISK	Entry	Stoploss	Take Profit
	35,004	-0.01%	35050 - 35040	35,193	34900 - 34800

The index is anticipated to drop upto 34778



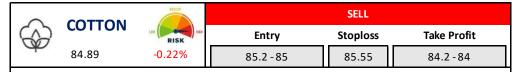
The scrip is trading above its 200DMA. The RSI resides at 54

4	GAS	MAID	SELL				
	GAS	RISK	Entry	Stoploss	Take Profit		
	2.65	-0.38%	2.67 - 2.66	2.71	2.62 - 2.6		

The price is reaching its 50DMA support.RSI resides at 49

BS FI RE	SILVER	Malen		SELL	
	SILVER	RISK	Entry	Stoploss	Take Profit
1 OPECE	22.63	-0.12%	22.705 - 22.68	22.90	22.412 - 22.278

The scrip is at an uncertain level with a bearish momentum, Currently the price is at a weak D Demand level, enter through confirmation.



The scrip has 50DMA support at 83.22. The RSI stands at 51.

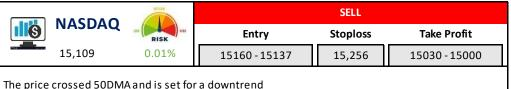
The Index has broke its 50DMA support and is set for further drop

	S&P 500	013/00			
	3QP 300	RISK	Entry	Stoploss	Take Profit
	4,454	-0.01%	4467 - 4459.66	4,489	4433 - 4411

<sup>\*</sup> The risk meter is the graphical representation of the probability of the success of the trading signal.

### PMEX UPDATE

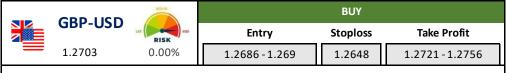




	USD-JPY		BUY				
	ו אנ-עכט	RISK	Entry	Stoploss	Take Profit		
	145.49	-0.06%	144.9 - 145	144.42	145.5 - 145.8		

The price has reached its Weekly Supply level and a strong correction is anticipated, whereas while looking at the trend of this pair, it is still bullish. Hence it is very risky to trade

EUR-USD	913118		BUY				
EUK-USD	RISK	Entry	Take Profit				
1.0911	0.06%	1.0897 - 1.09	1.0869	1.0932 - 1.0953			
The price has tested the Daily Demand level and broke the AH hearish trendling. The pair is							



The price is stuck between two levels (Daily demand and 4 Hourly 50MA resistance)

### **Major Headlines**

anticipated to rally.

### Oil falls on China worries despite tighter US supply

Oil prices edged down in early trading on Wednesday, extending losses from a 1% drop in the previous session, as the lingering impact of weak economic data from China, the world's biggest oil importer, outweighed declining U.S. stockpiles. Brent crude futures fell 21 cents to \$84.68 a barrel at 0249 GMT, while U.S. West Texas Intermediate crude (WTI) slipped 20 cents \$80.79 a barrel. Both benchmarks see more...

### Gold close to breaking below \$1,900, copper pressured by China fear woes

Gold prices were flat on Wednesday and were on the cusp of falling below key levels, while copper prices hit a two-month low as fears of a Chinese economic slowdown and rising interest rates boosted the dollar. see more...

Wall Street's main stock indexes closed sharply lower on Tuesday after stronger-than-expected retail sales data stoked worries interest rates could stay higher for longer, while U.S. big banks dropped on a report that Fitch could downgrade some lenders. The Commerce Department report showed retail sales grew 0.7% .see more...

# USD/JPY hovers around the 145.50 mark amid the intervention

The USD/JPY pair remains confined around the 145.45-70 region in a narrow trading band in the Asian session on The GBP/USD pair extends the overnight pullback from a multiof Japan (BoJ) as the JPY weakens to a 9-month low.see more...

Wall St ends lower; strong retail sales stoke interest rate worries EUR/USD clings to 1.0900, portrays market's anxiety ahead of mid-tier EU/US data, FOMC Minutes

> EUR/USD treads water around 1.0900 as it repeats the previous day's inaction at the lowest levels in five weeks amid early Wednesday morning in Europe. The Euro pair's latest inaction could be linked to the market's cautious mood ahead of a slew of second-tier economics from the Eurozone and the US. see more...

> GBP/USD slips below 1.2700 mark, downside seems limited ahead of FOMC minutes

Wednesday. Traders continue to fear intervention by the Bank day top, around mid-1.2700s and continues losing ground through the Asian session on Wednesday. Spot prices slid back below the 1.2700 round-figure.see more...

<sup>\*</sup> The risk meter is the graphical representation of the probability of the success of the trading signal

## **ECONOMIC CALENDAR**

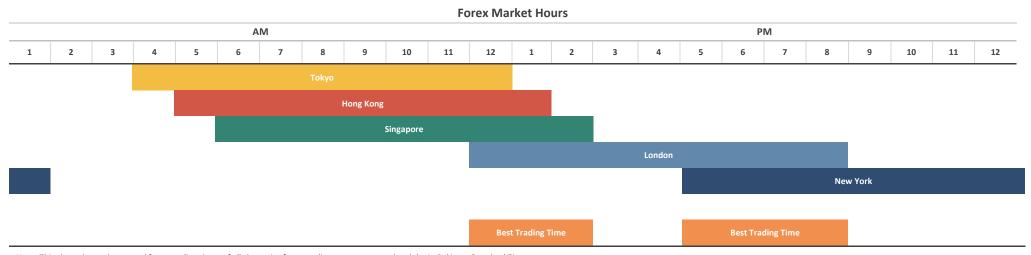


Event	Dates	Time	Currency	Importance	Actual	Forecast	Previous
Core Retail Sales (MoM) (Jul)	15-Aug-23	5:30 PM	USD	High Volatility	1.00%	-0.30%	0.20%
Retail Sales (MoM) (Jul)	15-Aug-23	5:30 PM	USD	High Volatility	0.70%	0.40%	0.30%
CPI (YoY) (Jul)	16-Aug-23	11:00 AM	GBP	High Volatility	6.8%	6.80%	7.90%
Building Permits (Jul)	16-Aug-23	5:30 PM	USD	High Volatility		1.463M	1.441M
Crude Oil Inventories	16-Aug-23	7:30 PM	USD	High Volatility		-2.050M	5.851M
FOMC Meeting Minutes	16-Aug-23	11:00 PM	USD	High Volatility			
Initial Jobless Claims	17-Aug-23	5:30 PM	USD	High Volatility		240K	248K
Philadelphia Fed Manufacturing Index (Aug)	17-Aug-23	5:30 PM	USD	High Volatility		-10	-13.5
CPI (YoY) (Jul)	18-Aug-23	2:00 PM	EUR	High Volatility		5.30%	5.50%

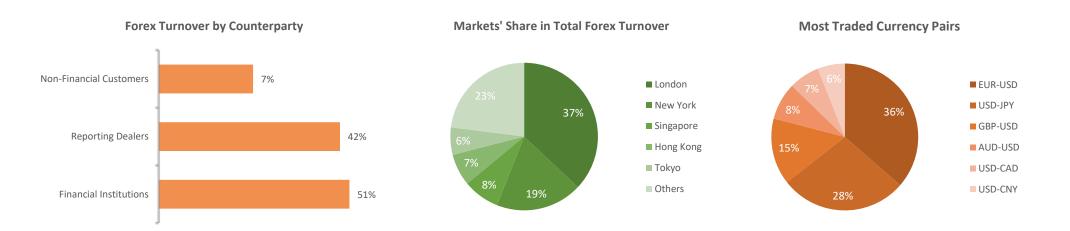
Source: Investing.com

## **FOREX MARKETS' STATISTICS**





Note: This chart shows the normal forex trading times of all the major forex trading centers across the globe in Pakistan Standard Time.



Sources: ACPL Research, Forexmarkethours, Dailyfx, Ig

### **DISCLAIMER**

This report has been prepared by Abbasi and Company (Private) Limited and is provided for information purposes only. Abbasi and Company (Private) Limited (ACPL) is engaged in brokerage business of commodities futures in Pakistan and to provide the trading/ execution facility on Pakistan Mercantile Exchange (PMEX). There is risk of loss in trading in derivatives (futures). The author, directors and other employees of Abbasi and Company (Private) Limited and its affiliates cannot be held responsible for any loss in trading. Futures; futures on margin carries a high level of risk and may not be suitable for all investors. The high degree of leverage can work against the investor/ traders. Before deciding to invest in Commodity derivatives, you should carefully consider your investment objectives, level of experience, and risk appetite. The possibility exists that you could sustain a loss of some or all of your initial investment and therefore you should not invest money that you cannot afford to lose. You should be aware of all the risks associated with futures trading in commodities and other financial products. We take no responsibility for any loss made in investment on any instruments through us. In any event Abbasi and Company (Private) Limited, its affiliates, agents will not be liable to anyone for any loss made or action taken for investment/ trading. Abbasi and Company (Private) Limited, its affiliates, directors and employees cannot be held responsible for any loss in trading due to any problem in connectivity; failure of system; technical problem in the software or any other reason whatever.

All the reports/ recommendations/ trading calls/ opinions are advisory in nature and contains the opinions of the author, which are not to be construed as investment advices. The author, directors and other employees of Abbasi and Company (Private) Limited and its affiliates cannot be held responsible for the accuracy of the information presented herein or for the results of the positions taken based on the opinion

Derivatives trading involve substantial risk. The valuation of the underlying may fluctuate, and as a result, clients may lose their entire original investment. In no event should the content of this research report be construed as an express or an implied promise, guarantee or implication by, or from, Abbasi and Company (Private) Limited that you will profit or that losses can, or will be, limited in any manner whatsoever. Past results are no indication of future performance. The information provided in this report is intended solely for informative purposes and is obtained from sources believed to be reliable. Information is in no way guaranteed. No guarantee of any kind is implied or possible where projections of future conditions are attempted. Investments in securities market are subject to market risks, read all the related documents carefully before investing.

All rights reserved by Abbasi and Company (Private) Limited. This report or any portion hereof may not be reproduced, distributed, or published by any person for any purpose whatsoever. Nor can it be sent to a third party without prior consent of Abbasi and Company (Private) Limited. Action could be taken for unauthorized reproduction, distribution, or publication.

The research analyst, primarily involved in the preparation of this report, certifies that (1) the views expressed in this report accurately reflect his/her personal views about the subject commodity/index /currency pair and (2) no part of his/her compensation was, is or will be directly or indirectly related to the specific recommendations or views expressed in this report.

#### DISCLOSURE

Following exchange rates are used to convert investment and profit values:

- USD/PKR: 291.51
- JPY/PKR: 2.00

To arrive at our Target Price, Abbasi & Company (Private) Limited uses following methods:

- Technical Analysis
- Fundamental Analysis

Furthermore, profit and returns are inclusive of all expenses including PMEX Fee, ACPL Fee & Sales Tax

#### RESEARCH DISSEMINATION POLICY

Abbasi & Company (Private) Limited endeavors to make all reasonable efforts to disseminate research to all eligible clients in a timely manner through either physical or electronic distribution such as email, fax mail etc. Nevertheless, all clients may not receive the material at the same time.

#### PREPARED BY

Haroon Abdul Razzaq Phone: (+92) 42 38302028 Ext: 116

Email: haroon@abbasiandcompany.com

#### RESEARCH DEPARTMENT

6 - Shadman, Lahore Phone: (+92) 42 38302028; Ext: 116, 117 Email: research@abbasiandcompany.com web: www.abbasiandcompany.com

#### **HEAD OFFICE**

6 - Shadman, Lahore Phone: (+92) 42 38302028 Email: support@abbasiandcompany.com web: www.abbasiandcompany.com